Oddizzi World Explorers KS1 Week 8 - Physical features



Login details

To access online resources please go to www.oddizzi.com/school/login

Oddizzi subscribers: Use you oddizzi class login and password.

Map skills

Can you name the UK coastlines?

Look at each UK coastline listed on the bottom of the **UK coastline** map. Can you use these to label the map correctly?

Online investigator



Watch the films on the fossils found on the have left those fossils behind and draw them.

Quiz time

Login to www.oddizzi.com.

Click on Quiz at the top of the page. Find the United Kingdom quiz. We suggest trying Level 1.

See how many points you can score!

Putting pen to paper

Sort the human and physical features of coasts using the coasts: name the features sheet.

What if...

Discuss this made up scenario with your family over breakfast or dinner.

What if...there weren't any waves in the sea?

Read it

Read the guided reading text Coasts (Year 1 and Year 2).

You might like to read this with an adult.

Once you have finished, answer the questions.

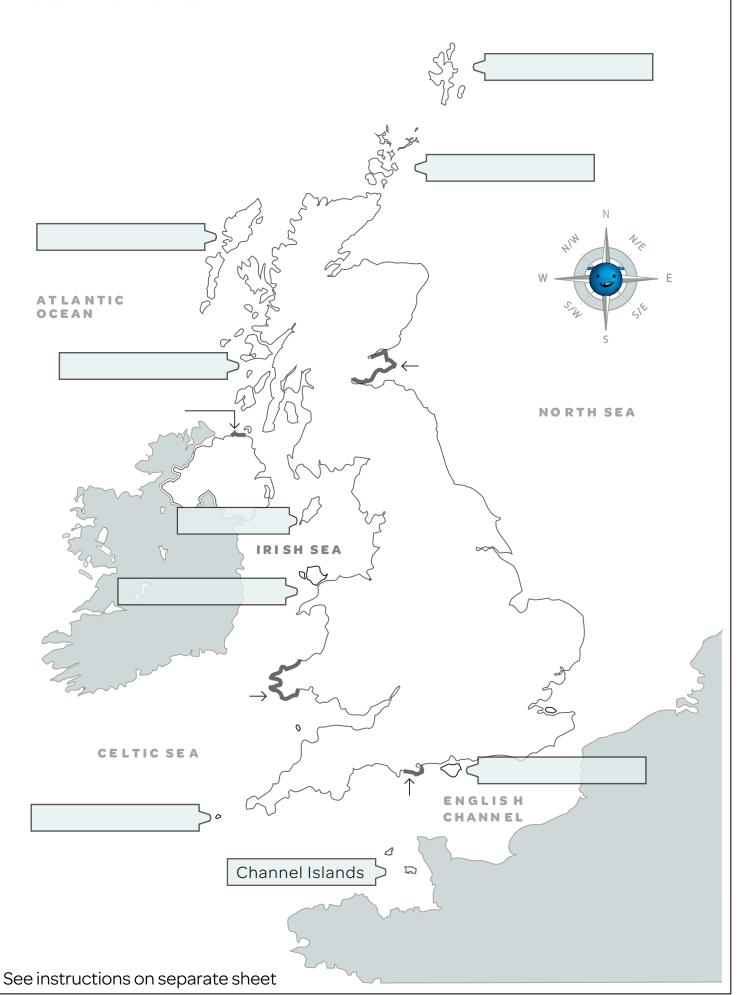
Watch this

Login to**www.oddizzi.com** and click on**explore** the world - country close up - United Kingdom landscape - physical features - coastline Watch: England's coastline

- 1. Not all coasts are the same! Describe two different places in the film - pause it if you need.
- 2. Why do people visit the beach? Name three things you can do there.




The UK's Coastline, Surrounding Seas and Islands





Coasts - Name the Features





Beach hut Rockpool Beach Port Rock arch Sand dune

Lighthouse Funfair Pier Harbour Sea stack Cliff



Coasts - human or physical features?



Cut along the dotted lines. Sort the pictures into physical and human features.





Coasts - human or physical features?



	Human Features
	Physical Features

Coasts



What is the coast?

The coast is the place where the land meets the sea.

There are different kinds of coasts. Some have steep, crumbly cliffs, with caves.

Others have sandy - or pebbly - beaches.



A very pebbly beach, ouch!



The sun's down and the tide's out

Coasts look different at different times of day.

At high tide, the waves break close to the land, where people live.

At low tide, the sea is further out. You can see a lot more sand and mud, seaweed and rocks at this time.

The wind and the waves change the shape of the coast. Look out - sometimes cliffs collapse!

cave



White cliffs in the South of England



Lots of animals and birds live on the coast. Have you ever seen a crab, starfish or a seal?

There are lots of fun things to do at the coast. You can swim, build sandcastles and go surfing!



cliff

coast tide

beach



Guided Reading - Coasts Discussion Sheet

Before Reading - Prediction activity

Ask your students these questions before and after reading the text. Have students skim the text to help with prediction before reading.

Statement	Before Yes	Reading	After Yes	Reading
A. You are going to read about towns and villages.	163	1	163	X
B. There are different kinds of coasts.		 	x	
C. Lots of animals and birds live on the coast.		 	x	
D. Sometimes cliffs can collapse!		 	x	

During Reading – Help with pronunciation, understanding and decoding.

After Reading – Have students complete the following activities on an erasable white board or on a blank sheet of paper. Students should share responses after each question. You can document responses below.

- 1. Write one word that describes a coast. Answers will vary. Examples include sandy, pebbly, steep,
- 2. What two things can change the shape of the coast? The wind and waves.

crumbly etc.

- 3. Write a new word you have learned in this text. (Check spelling)
- 4. Draw a picture of an animal that lives on the coast. Answers may include a crab, starfish, seal, birds etc.

Notes:		



Finish the sentences.

	e coast is the place whe	ere the land meets the
	e ange the shape of the c	and theoast.
Tick th	e answer.	
3. W	hat colour are the famo	ous cliffs in Dover, South England?
	Green	White
	Red	Brown
4. W	hich animal lives on the	e coast?
	Elephant	Horse
	Crab	Pig
Answe	r the question below	'-
5. W	hen is the sea further o	ut? It is further out at
Tell Od	d one thing you know	v about coasts.
Tell Od	d one thing you know	v about coasts.





1. Draw lines to fix the broken sentences.

Coasts look diffe	erent	of the coast	t.	
The wind and the change the shap	•	at the coast	t.	
There are lots of to do	fun things	at different the day.	times of	
2. Think of thre	ee words that d	escribe coast	s.	
Beach				
3. The capital le	etters and que	stion mark ar	e missing.	Put then
have you ever see	en a crab, starfis	h or seal		
4. Choose a wor	rd from the bo	x to finish the	sentences	3.
animals	sandcastles	high	low	
At	tide, the \	waves break clc	se to the la	nd.
At the coast, you	can swim, build			



Finish the sentences.

. The <u>wind</u>	and the waves
change the shape of the	
ick the answer.	
3. What colour are the far	nous cliffs in Dover, South England?
Green	White 🗶
Red	Brown
4. Which animal lives on tl	ne coast?
Elephant	Horse
Crab x	Pig
Answer the question belo	w.
5. When is the sea further	out? It is further out at
low	tide
ell Odd one thing you kno	ow about coasts.
Answers will vary.	





1. Draw lines to fix the broken sentences.

Coasts look diffe	erent	of the coas	t.	
The wind and th change the shap	•′ \	at the coas	t.	
There are lots o	f fun things	at different the day.	times of	
2. Think of thre	ee words that de	scribe coast	s.	
Beach				
Answers may inc	clude sandy, pebbl	y, steep, crun	nbly, caves e	etc.
back in.	etters and quest		e missing.	Put the
Have you ever se	en a crab, starfish o	or seal?		
	rd from the box 1			3.
animals	sandcastles	high 	low 	
At <u>high</u>	tide, the wa	aves break clo	ose to the la	nd.
At the coast, you	ı can swim, build _	sandcastl	es	



What's the coast?

The coast is the place where the land meets the sea – it's the seashore. There are different kinds of coasts. Some have steep, crumbly cliffs, with caves. Others have sandy - or pebbly - beaches.

On some coasts, you'll find long grass growing on sand dunes.



A very pebbly beach, ouch!

High tide and low tide

Coasts look different at different times of day. At high tide, the waves break close to the land, where people live. At low tide, the sea is further out, revealing sand, mud, seaweed and rocks.

If you're by the sea, be careful not to be caught out by the rising tide!



The sun's down and the tide's out



White cliffs in the South of England

Coasts are always changing

The wind and the waves nibble away at the coast. They're in charge: if the cliffs start to fall down, humans have to move out! But humans change coasts too, building walls to protect the land behind.

Animals and birds

Lots of animals and birds live on the coast. Some find food in the pools and sand when the tide goes out. Have you ever seen a crab, starfish or a seal? Bet you've heard a seagull – caw!

Mussels are a kind of shellfish that cling to slippery rock at the seashore.



Rockpools are full of surprises!



Oh, I do like to be beside the seaside!

Swimming, building sandcastles and surfing – there are plenty of things to do on the coast!

Five fun things to spot at the seaside:

- Donkey rides
- A Punch and Judy show
- An ice-cream
- A funfair
- Fish and chips



Beside the seaside, beside the sea!

Not just for fun!

People work along the coast too. At big ports, cranes load and unload goods from ships. Fishing boats rest in safe harbours. There are lifeguard stations with lifeboats to help those in trouble. Lighthouses keep sailors safe.

Power stations are found along the coast; so are factories.



The coast is a busy place!

Key words:

cliff beach tide port

lifeguard station harbour lighthouse



What's the coast?

The coast is the place where the land meets the sea – it's the seashore. There are different kinds of coasts. Some have steep, crumbly cliffs, with caves. There might also be wonderful rock arches, stacks or stumps! Others have sandy - or pebbly - beaches.

On some coasts, you'll find long grass growing on sand dunes. These plants help to protect the land from being washed away. They don't mind the salty soil there.



A very pebbly beach, ouch!

High tide and low tide

Coasts look different at different times of day. At high tide, the waves break close to the land, where people live. At low tide, the sea is further out, revealing sand, mud, seaweed and rocks.

If you're by the sea, be careful not to be caught out by the rising tide!



The sun's down and the tide's out



White cliffs in the South of England

Coasts are always changing

The wind and the waves nibble away at the coast. They're in charge: if the cliffs start to fall down, humans have to move out! But humans change coasts too, building walls to protect the land behind.

Animals and birds

Lots of animals and birds live on the coast. Some find food in the pools and sand when the tide goes out. Have you ever seen a crab, starfish or a seal? Bet you've heard a seagull – caw!

Mussels are a kind of shellfish that cling to slippery rock at the seashore. Mussels open when the sea covers them, but shut up tight when they're left high and dry.



Rockpools are full of surprises!



Oh, I do like to be beside the seaside!

Swimming, building sandcastles and surfing – there are plenty of things to do on the coast! Perhaps you've visited a holiday town with a pier – or taken a boat trip out to sea.

Five fun things to spot at the seaside:

- Donkey rides
- A Punch and Judy show
- An ice-cream
- A funfair
- Fish and chips



Beside the seaside, beside the sea!

Not just for fun!

People work along the coast too. At big ports, cranes load and unload goods from ships. Fishing boats rest in safe harbours.

There are lifeguard stations with lifeboats that can go out in all weathers to help those in trouble. Lighthouses keep sailors safe.



The coast is a busy place!

Power stations are found along the coast; so are factories. They need plenty of cold water to do their jobs.

Key words:



cliff

beach

tide

port

lifeguard station

harbour

lighthouse

Check Your Understanding - Coasts

	:
Tick the answer.	Which sentences are true and which are false?

Sentence	True	False
The coast is the place where	<	
the land meets the sea.	•	
You will never find grass		
by the coast.		
You can see a lot more sand,		
mud and rocks at high tide.		
Animals find food in the		
sand when the tide goes out.		
No-one works along the		
coast.		

បា

	$\dot{\wp}$
are both fun things to spot at the seaside.	&

3. How do people change the coast?

	l
	l
	l
	l
	l
	l
	l
	l
	l
	l
	l
	l
	l
	l
	l
	l
	l
	l
	l
	l
	l
	l
	l
	l
	l
	l
	l
	l
	l
	l
	l
	l
	l

© Oddizzi Guided Reading 2016

4.
What type of an
/pe o
pe of anima
imal is a mussel? Tick the answer.
ussel?
Tick t
the answe
swer.

 High tide	Draw a coast at	bird	barn animal	
Low tide		mammal	shellfish	

about coasts that you didn't know before.

Extension Activity: Create a front cover for a new book about coasts. Include a title and pictures. Look at other book covers to give you ideas!

Vocabulary Builder - Coasts

- Find one word that is used to describe coasts.

2. Find **two things** that are found by the coast.

Ø

3. Draw a line to link each key word to its definition.

Cliff Terms body of water **Definitions**

The land at the edge of a

Port

rock or earth A high, steep face of

Beach

A place where ships load and unload

- 4. Circle the adjectives and underline the nouns below.
- a) Lots of animals and birds live on the coast
- b) Fishing boats rest in safe harbours.



5. Choose two of the key words below and write a new sentence for each.

lighthouse harbour beach

Word	Sentence
Example:	The flashing light from a lighthouse
lighthouse	helps keep sailors safe.

<u></u>რ Make the sentence below more descriptive.


The seaside is fun. \rightarrow

Explore Text Features

Complete the sentences.

This is a(n) ______ text. I know this because _______ text. I know this because ______ text. I know this because _______ text. I know this because ________ text. I know this because _________ text. I know this because _________ text. I know this because _________ text. I know this because ________ text. I know this because _________ text. I know this because ________ text. I know this because ________ text. I know this because _________ text. I know this because _________ text. I know this because _________ text. I know this because __________ text. I know this because ___________ text. I know this because ______________ text. I know this because ______________ text. I know





6. Why are captions generally included below pictures linked to a text?



Check Your Understanding - Coasts

Which sentences are true and which are false?
 Tick the answer.

Sentence	True	False
The coast is the place where	<u> </u>	
the land meets the sea.	•	
You will never find grass		×
by the coast.		
You can see a lot more sand,		×
mud and rocks at high tide.		;
Animals find food in the	×	
sand when the tide goes out.	;	
No-one works along the		×
coast.		

Answers may include donkey rides, a Punch and Judy show,

- 2. ice-cream, a funfair, fish and chips are both fun things to spot at the seaside.
- 3. How do people change the coast?

Humans build walls to protect the land behind.

Answer Sheet



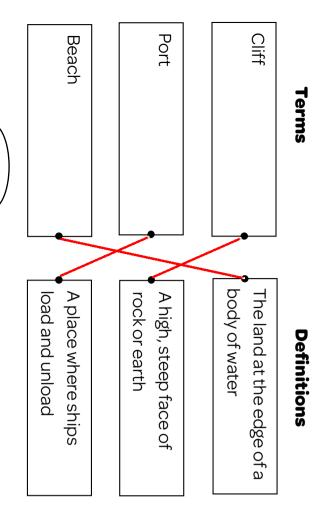
4.
. What is type of animal is a mussel? Tick the answer.

	<u>.</u>		ĊΩ		
Answers will vary.	Tell r abou	Hightide	Draw a c	bird	barn animal
	me, Odd, or It coasts th				
	Tell me, Odd, one thing you have learnec about coasts that you didn't know befor	Low tide	-	mammal	shellfish
	⁄e learnec ow befon	0	-		×

Extension Activity: Create a front cover for a new book about coasts. Include a title and pictures. Look at other book covers to give you ideas!

Vocabulary Builder - Coasts

- 1. Find **one word** that is used to describe coasts.
- Answers may include pebbly, beach, sandy, pebbly, caves, steep etc.
- 2. Find **two things** that are found by the coast.
- Answers may include different types of birds and animals, donkey rides, ice-cream, a funfair, fish and chips, ports etc
- 3. Draw a line to link each key word to its definition.



4. Circle the adjectives and underline the nouns below.

<u></u>რ

Make the sentence below more descriptive

The seaside is fun. \rightarrow

Answers will vary.

- a) (Lots) of animals and birds live on the coast.
- b) Fishing boats rest in safe harbours.

Answer Sheet



5. Choose two of the key words below and write a new sentence for each.

lighthouse

harbour

beach

Word	Sentence
Example:	The flashing light from a lighthouse
lighthouse	helps keep sailors safe.
Answers will vary.	

Explore Text Features

- 1. What type of text is this? How do you know?
- Complete the sentences

information/informationa/

This is a(n) informative/non-fiction

text. I know

this because facts are included.

2. What is the main title of the text?

Coasts



3. Find a subtitle and copy it below.

Answers will vary.

4. How do the subtitles help you understand the text? Subtitles help me understand the text because...

easier paragraph. They also help me find information me an outline of what is written in each Answers will vary. Example includes: ... they give

Answer Sheet



5. Draw a new picture and write a caption for it.

Answers will vary.

6. Why are captions generally included below pictures linked to a text?

more information on the picture located below the picture so the reader can easily read Answers will vary. Example includes: Captions are

Create your own key words! Choose five words

